

1911



## PACKAGE CONTENTS



LEDADVISOR x1



Magazine x2 This accessory may not be available in your region.





Screwdriver

## **ASSEMBLY · GUN**

Disassemble the original grips



Assemble **LED**ADVISOR grips using original screws and washers



#### WARNING

Always make sure your firearm is unloaded, no rounds in the chamber and pointed in a safe direction before you disassemble and work on it.

### WARNING

round in the chamber.

# **LED ACTIVATION EVENTS**



Firing the gun or pressing the check button.

MONO-COLOUR 100-012

4/+4 rd. No Light

3 rd. Blinking Red (Slow)

1 rd. Blinking Red (Fast)

0 rd. Continuous Red\*

**TRI-COLOUR 100-010** 

4/+4 rd. No Light

3 rd. Continuous Blue

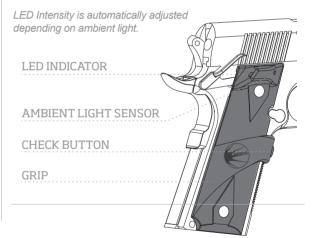
2 rd. Blinking Red (Medium) 2 rd. Continuous Green

1 rd. Continuous Red

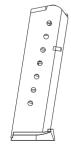
0 rd. Blinking Red\*

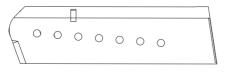
This device DOES NOT count rounds in the chamber and DOES NOT show if there is a round in the chamber. Always make sure your firearm is unloaded and with no

# **KNOW YOUR LED ADVISOR**



# **ASSEMBLY · MAGAZINE**







Position of the blue parts on the spring.

Don't remove blue parts. They are necessary for correct device operation.

CE FC X



001276 RADETEC (